XPower

PRELIMINARY SPEC



ATTENTION OBSERVE PRECAUTIONS FOR HANDLING **ELECTROSTATIC** DISCHARGE SENSITIVE

DEVICES

Features

- Super high flux output and high luminance.
- Designed for high current operation.
- Low thermal resistance.
- Low voltage DC operated.
- Superior ESD protection.
- Package: 500pcs/reel.
- Not reflow compatible.
- The component is internally protected with silicone gel.
- · RoHS compliant.

Application Note

Static electricity and surge damage the LEDS.

It is recommended to use a wrist band or anti-electrostatic glove when handling the LEDs.

All devices, equipment and machinery must be electrically grounded.

Part Number: AAD1-9090ZG10ZC

Green



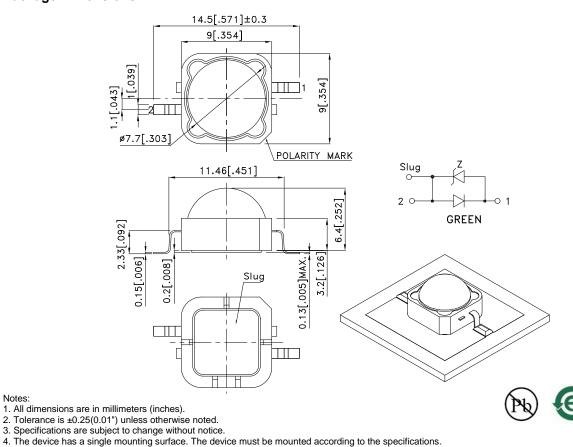
Applications

- traffic signaling.
- backlighting (illuminated advertising, general lighting).
- interior and exterior automotive lighting.
- substitution of micro incandescent lamps.
- portable light source (e.g. bicycle flashlight).
- signal and symbol luminaire for orientation.
- marker lights (e.g. steps, exit ways, etc).
- decorative and entertainment lighting.
- indoor and outdoor commercial and residential architectural lighting.

PAGE: 1 OF 6

ERP: 1201200077

Package Dimensions



DATE: MAR/31/2009 SPEC NO: DSAH9159 **REV NO: V.2** APPROVED: WYNEC CHECKED: Allen Liu DRAWN: Ting.Li

Selection Guide

Part No.	Dice	Lens Type	luminous Intensity [2] lv (cd)@ 350 mA		Φν (lm) [2] @ 350 mA		Viewing Angle [1]
			Min.	Тур.	Min.	Тур.	2 θ 1/2
AAD1-9090ZG10ZC	Green (AlGaInN)	WATER CLEAR	12	24	35	75	100°

- 1. 0 1/2 is the angle from optical centerline where the luminous intensity is 1/2 the optical centerline value.
 2. Luminous intensity/ luminous Flux: +/-15%.

Absolute Maximum Ratings at TA=25°C

Parameter	Symbol	Value	Unit	
Power dissipation	Pt	1.33	W	
Junction temperature	TJ	110	°C	
Operating Temperature	Тор	-40 To +100	°C	
Storage Temperature	Tstg	-40 To +100	°C	
DC Forward Current [1]	lF	350	mA	
Peak Forward Current [2]	IFM	500	mA	
Thermal resistance [1]	Rth j-slug	9	°C/W	
Electrostatic Discharge Threshold (HBM)		8000	V	
Iron Soldering [3]	350°C For 3 Seconds			

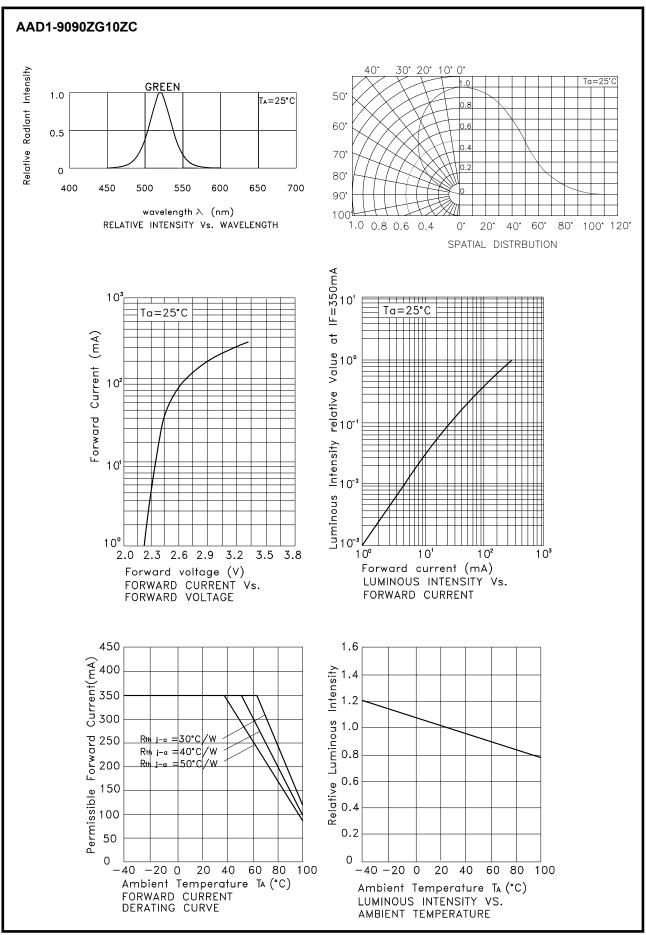
- 1. Results from mounting on MCPCB.
- 1/10 Duty Cycle, 0.1ms Pulse Width.
 1.29mm distance from solder joint to package.

Electrical / Optical Characteristics at Ta=25°C

Parameter	Symbol	Value	Unit
Wavelength at peak emission Ir=350mA [Typ.]	λ peak	520	nm
Dominant Wavelength IF=350mA [Typ.]	λ dom [1]	530	nm
Spectral bandwidth at 50% Φ REL MAX IF=350mA [Typ.]	Δλ	35	nm
Forward Voltage IF=350mA [Min.]		2.7	
Forward Voltage IF=350mA [Typ.]	VF [2]	3.3	V
Forward Voltage IF=350mA [Max.]		3.8	
Temperature coefficient of λ peak IF=350mA, -10 $^{\circ}$ C \leq T \leq 100 $^{\circ}$ C [Typ.]	TC λ peak	0.16	nm/° C
Temperature coefficient of λ dom IF=350mA, -10 $^{\circ}$ C \leq T \leq 100 $^{\circ}$ C [Typ.]	TC λ dom	0.14	nm/° C
Temperature coefficient of VF IF=350mA, -10 $^{\circ}$ C \leq T \leq 100 $^{\circ}$ C [Typ.]	TCv	-2.26	mV/° C

- 1.Wavelength: +/-1nm.
- 2. Forward Voltage: +/-0.1V.

SPEC NO: DSAH9159 **REV NO: V.2** DATE: MAR/31/2009 PAGE: 2 OF 6 APPROVED: WYNEC **CHECKED: Allen Liu** DRAWN: Ting.Li ERP: 1201200077



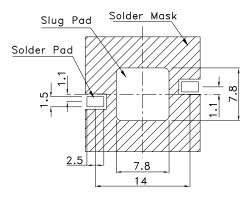
 SPEC NO: DSAH9159
 REV NO: V.2
 DATE: MAR/31/2009
 PAGE: 3 OF 6

 APPROVED: WYNEC
 CHECKED: Allen Liu
 DRAWN: Ting.Li
 ERP: 1201200077

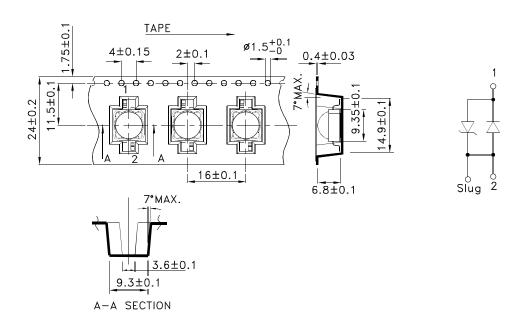
AAD1-9090ZG10ZC

Recommended Soldering Pattern

(Units: mm; Tolerance: ±0.1)

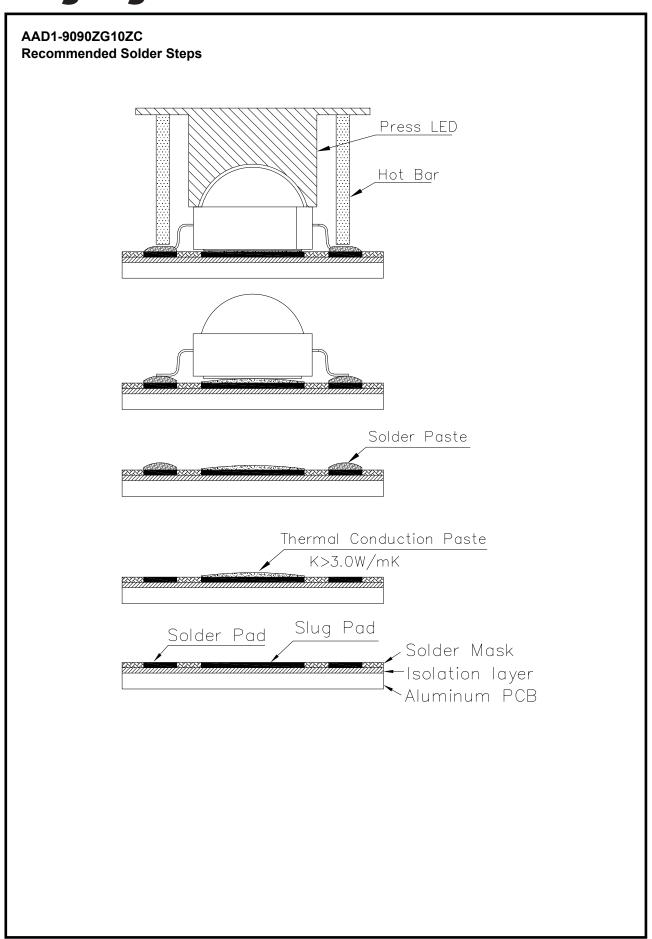


Tape Specifications (Units: mm)



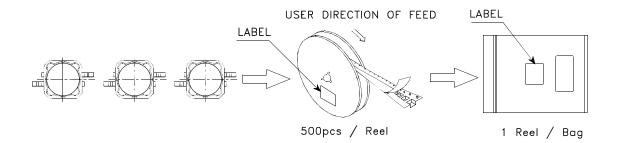
 SPEC NO: DSAH9159
 REV NO: V.2
 DATE: MAR/31/2009
 PAGE: 4 OF 6

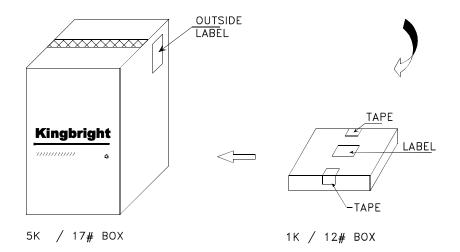
 APPROVED: WYNEC
 CHECKED: Allen Liu
 DRAWN: Ting.Li
 ERP: 1201200077

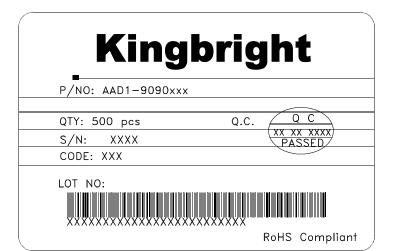


SPEC NO: DSAH9159 APPROVED: WYNEC REV NO: V.2 CHECKED: Allen Liu DATE: MAR/31/2009 DRAWN: Ting.Li PAGE: 5 OF 6 ERP: 1201200077

PACKING & LABEL SPECIFICATIONS AAD1-9090ZG10ZC







SPEC NO: DSAH9159 APPROVED: WYNEC

REV NO: V.2 CHECKED: Allen Liu DATE: MAR/31/2009 DRAWN: Ting.Li

PAGE: 6 OF 6 ERP: 1201200077