
Fiber Optic Transmitter

OPF345 Series



OPF345 Series

- Low Cost 850 nm LED technology
- Electrically isolated plastic cap package
- High thermal stability
- · High optical coupling efficiency to multimode fiber
- Industrial temperature range
- 75 MHz Bandwidth



The OPF345 series fiber optic transmitters are high performance devices packaged for data communication links. This transmitter is an 850 nm GaAlAs LED and is specifically designed to efficiently launch optical power into fibers ranging in size from 50/125µm up to 200/300µm diameter fiber. Multiple power ranges with upper and lower limits are offered which allows the designer to select a device best suited for the application.

This product's combination of features including high speed and efficient coupled power makes it an ideal transmitter for integration into all types of data communications equipment.

Applications

- Industrial Ethernet equipment
- ♦ Copper-to-fiber media conversion
- ♦ Intra-system fiber optic links
- ♦ Video surveillance systems

Typical Coupled Power I _F = 100mA, 25°C											
Fiber Size	Туре	N.A.	OPF345A	OPF345B	OPF345C	OPF345D					
50/125 μm	Graded Index	0.20	25µW	18µW	12.5µW	7.5µW					
62.5/125 μm	Graded Index	0.28	45µW	34µW	22µW	14µW					
100/140 μm	Graded Index	0.29	125µW	95µW	62µW	38µW					
200/300 μm	Step Index	0.41	475µW	340µW	235µW	140µW					



OPTEK reserves the right to make changes at any time in order to improve design and to supply the best product possible.

Fiber Optic Transmitter **OPF345 Series**



Absolute Maximum Ratings T_A = 25° C unless otherwise noted

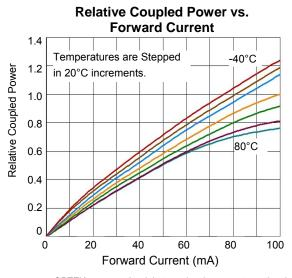
Storage Temperature Range	-55° C to +150° C
Operating Temperature Range	-40° C to +125° C
Lead Soldering Temperature ⁽¹⁾	260° C
Continuous Forward Current ⁽²⁾	100 mA
Maximum Reverse Voltage	1.0 V

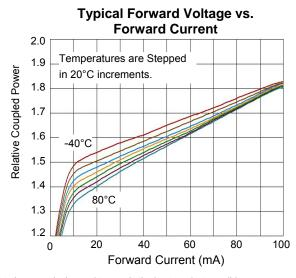
Electrical/Optical Characteristics (T_A = 25°C unless otherwise noted)

SYMBOL	PARAMETER		MIN	TYP	MAX	UNITS	CONDITIONS
P _{T50} ⁽³⁾	Tatal Counted Davies	OPF345A	20.0	25.0		μW	I _F = 100 mA
	Total Coupled Power	OPF345B	15.0	18.0			
	50/125 mm Fiber NA = 0.20	OPF345C	10.0	12.5			
		OPF345D	5.0	7.5			
V _F	Forward Voltage			1.8	2.2	V	I _F = 100 mA
V_R	Reverse Voltage		1.8			V	I _R = 100 μA
λ	Wavelength		830	850	870	nm	I _F = 50 mA
Δλ	Optical Bandwidth			35		nm	I _F = 50 mA
t _r ,t _f	Rise and Fall Time			3.5	4.5	ns	$I_F = 100 \text{ mA}$; 10% to $90\%^{(4)}$

Notes:

- 1. Maximum of 5 seconds with soldering iron. Duration can be extended to 10 seconds when flow soldering. RMA flux is recommended.
- De-rate linearly at 1.0mA /°C above 25°C . 2.
- The component must be actively aligned into the mating fiber cable assembly to achieve optimal performance.
- 4. No Pre-bias.
- All Optek fiber optic LED products are subjected to 100% burn-in as part of its quality control process. The burn-in conditions are 96 hours at 100mA drive current and 25°C ambient temperature.

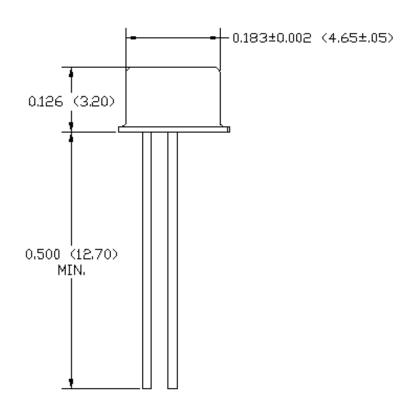


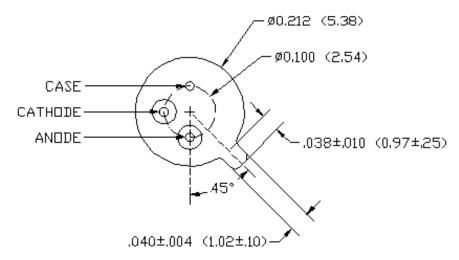


OPTEK reserves the right to make changes at any time in order to improve design and to supply the best product possible.



Mechanical Data





DIMENSIONS ARE IN INCHES (MILLIMETERS)

OPTEK reserves the right to make changes at any time in order to improve design and to supply the best product possible.