TOSHIBA Photocoupler GaAs Ired & Photo-Triac

TLP763J

Office Machine
Household Use Equipment
Triac Driver
Solid State Relay

The TOSHIBA TLP763J consists of a GaAs infrared LED optically coupled to a zero voltage crossing turn-on photo-triac in a 6 lead plastic DIP.

- Peak off-state voltage: 600 V (Min.)
- Trigger LED current: 10 mA (Max.)
- On-state current: 100 mA (Max.)
- Isolation voltage: 4000Vrms (Min.)
- UL recognized: UL1577, file No. E67349
- BSI approved: BS EN60065: 2002,

Certificate No. 8945 BS EN60950-1: 2002, Certificate No. 8946

• SEMKO approved: SS EN60065 (EN60065, 1993)

SS EN60950 (EN60950, 1992) SS EN60335 (EN60335, 1988) Certificate No. 9522145

Option (D4) type

VDE approved: DIN EN 60747-5-2

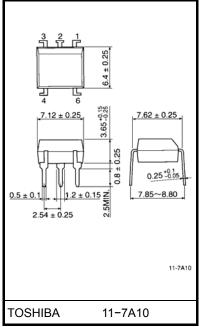
Certificate No. 40009373

 $\label{eq:maximum operating insulation voltage } \text{\approx 890 VP$_{k}$}$ Highest permissible over voltage $\text{$\approx$ 6000 VP$_{k}$}$

(Note) When an EN60747-5-2 approved type is needed, please designate the "option (D4)".

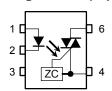
		7.62mm pich	10.16mm pich
		TLP763J type	TLP763JF type
•	Creepage distance	7.0mm (Min.)	8.0mm (Min.)
	Clearance	: 7.0mm (Min.)	8.0mm (Min.)
	Internal creepage path	: 4.0mm (Min.)	4.0mm (Min.)
	Insulation thickness	: 0.5mm (Min.)	0.5mm (Min.)

Unit: mm



Weight: 0.42g (Typ.)

Pin configuration (top view)



- 1: Anode
- 2 : Cathode
- 3: N.C.
- 4 : Terminal 1
- 6 : Terminal 2

Absolute Maximum Ratings (Ta = 25°C)

Characteristic			Symbol	Rating	Unit	
	Forward current		lF	50	mA	
	Forward current derating (Ta ≥ 53°C)		ΔI _F /°C	-0.7	mA/°C	
LED	Peak forward current (100 µs pulse, 100 pps)		I _{FP}	1	А	
	Reverse voltage	V_{R}	5	٧		
	Junction temperature		Tj	125	°C	
	Off-state output terminal voltage		V_{DRM}	600	V	
	On–state RMS current	Ta = 25°C	I _{T(RMS)}	100	mA	
	OII-State RIVIS Current	Ta = 70°C		50		
Detector	On–state current derating (Ta ≥ 25	n–state current derating (Ta ≥ 25°C)		-1.1	mA/°C	
Det	Peak on–state current (100µs pulse, 120pps)		I _{TP}	2	Α	
	Peak nonrepetitive surge current (PW = 10 ms, DC = 10%)		I _{TSM}	1.2	А	
	Junction temperature		Tj	115	°C	
Storage temperature range			T _{stg}	-55~125	°C	
Operating temperature range			T _{opr}	-40~100	°C	
Lead soldering temperature (10s)			T _{sol}	260	°C	
Isolatio	Isolation voltage (AC, 1 min., R.H.≤ 60%)			4000	Vrms	

Note: Using continuously under heavy loads (e.g. the application of high temperature/current/voltage and the significant change in temperature, etc.) may cause this product to decrease in the reliability significantly even if the operating conditions (i.e. operating temperature/current/voltage, etc.) are within the absolute maximum ratings.

Please design the appropriate reliability upon reviewing the Toshiba Semiconductor Reliability Handbook ("Handling Precautions"/"Derating Concept and Methods") and individual reliability data (i.e. reliability test report and estimated failure rate, etc).

Recommended Operating Conditions

Characteristic	Symbol	Min.	Тур.	Max.	Unit
Supply voltage	V _{AC}	_	_	240	V _{ac}
Forward current	lF	15	20	25	mA
Peak on-state current	I _{TP}	_ _		1	Α
Operating temperature	T _{opr}	-25	_	85	°C

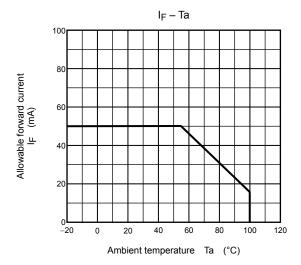
Note: Recommended operating conditions are given as a design guideline to obtain expected performance of the device. Additionally, each item is an independent guideline respectively. In developing designs using this product, please confirm specified characteristics shown in this document.

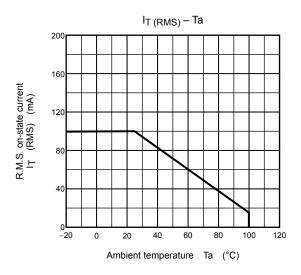
Electrical Characteristics (Ta = 25°C)

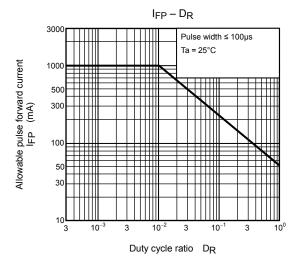
	Characteristic	Symbol	Test Condition	Min.	Тур.	Max.	Unit
LED	Forward voltage	V _F	I _F = 10 mA	1.0	1.15	1.3	V
	Reverse current	I _R	V _R = 5 V	_	_	10	μΑ
	Capacitance	C _T	V = 0, f = 1 MHz	_	30	_	pF
	Peak off-state current	I _{DRM}	V _{DRM} = 600 V	_	10	1000	nA
	Peak on-state voltage	V _{TM}	I _{TM} = 100 mA	_	1.7	3.0	٧
ctor	Holding current	lΗ	_	_	0.6	_	mA
Detector	Critical rate of rise of off–state voltage	dv / dt	Vin = 240 V, Ta = 85°C	_	500	_	V/µs
	Critical rate of rise of commutating voltage	dv / dt (c)	Vin = 60Vrms , I _T = 15 mA	-	0.2	_	V/µs

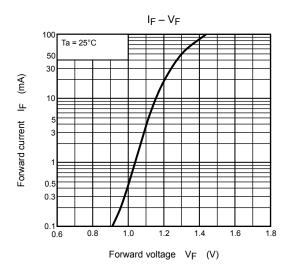
Coupled Electrical Characteristics (Ta = 25°C)

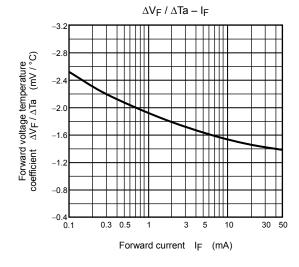
Characteristic	Symbol	Test Condition	Min.	Тур.	Max.	Unit
Trigger LED current	I _{FT}	V _T = 6 V	_	_	10	mA
Inhibit voltage	V _{IH}	I _F = rated I _{FT}	_	_	50	V
Leakage in inhibited state	lін	I _F = rated I _{FT} V _T = Rated V _{DRM}	_	200	600	μΑ
Capacitance (input to output)	CS	V _S = 0, f = 1 MHz	_	0.8	_	pF
Isolation resistance	R _S	V _S = 500 V	1×10 ¹²	10 ¹⁴	_	Ω
	BVS	AC, 1 minute	4000	_	_	Vrms
Isolation voltage		AC, 1 second, in oil	_	10000	_	
		DC, 1 minute, in oil	_	10000	_	V_{dc}

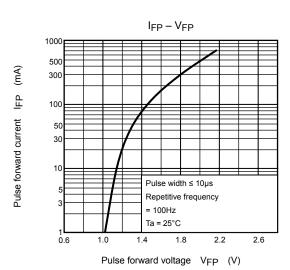












4

RESTRICTIONS ON PRODUCT USE

- Toshiba Corporation, and its subsidiaries and affiliates (collectively "TOSHIBA"), reserve the right to make changes to the information in this document, and related hardware, software and systems (collectively "Product") without notice.
- This document and any information herein may not be reproduced without prior written permission from TOSHIBA. Even with TOSHIBA's written permission, reproduction is permissible only if reproduction is without alteration/omission.
- Though TOSHIBA works continually to improve Product's quality and reliability, Product can malfunction or fail. Customers are responsible for complying with safety standards and for providing adequate designs and safeguards for their hardware, software and systems which minimize risk and avoid situations in which a malfunction or failure of Product could cause loss of human life, bodily injury or damage to property, including data loss or corruption. Before creating and producing designs and using, customers must also refer to and comply with (a) the latest versions of all relevant TOSHIBA information, including without limitation, this document, the specifications, the data sheets and application notes for Product and the precautions and conditions set forth in the "TOSHIBA Semiconductor Reliability Handbook" and (b) the instructions for the application that Product will be used with or for. Customers are solely responsible for all aspects of their own product design or applications, including but not limited to (a) determining the appropriateness of the use of this Product in such design or applications; (b) evaluating and determining the applicability of any information contained in this document, or in charts, diagrams, programs, algorithms, sample application circuits, or any other referenced documents; and (c) validating all operating parameters for such designs and applications. TOSHIBA ASSUMES NO LIABILITY FOR CUSTOMERS' PRODUCT DESIGN OR APPLICATIONS.
- Product is intended for use in general electronics applications (e.g., computers, personal equipment, office equipment, measuring equipment, industrial robots and home electronics appliances) or for specific applications as expressly stated in this document. Product is neither intended nor warranted for use in equipment or systems that require extraordinarily high levels of quality and/or reliability and/or a malfunction or failure of which may cause loss of human life, bodily injury, serious property damage or serious public impact ("Unintended Use"). Unintended Use includes, without limitation, equipment used in nuclear facilities, equipment used in the aerospace industry, medical equipment, equipment used for automobiles, trains, ships and other transportation, traffic signaling equipment, equipment used to control combustions or explosions, safety devices, elevators and escalators, devices related to electric power, and equipment used in finance-related fields. Do not use Product for Unintended Use unless specifically permitted in this document.
- · Do not disassemble, analyze, reverse-engineer, alter, modify, translate or copy Product, whether in whole or in part.
- Product shall not be used for or incorporated into any products or systems whose manufacture, use, or sale is prohibited under any applicable laws or regulations.
- The information contained herein is presented only as guidance for Product use. No responsibility is assumed by TOSHIBA for any
 infringement of patents or any other intellectual property rights of third parties that may result from the use of Product. No license to
 any intellectual property right is granted by this document, whether express or implied, by estoppel or otherwise.
- ABSENT A WRITTEN SIGNED AGREEMENT, EXCEPT AS PROVIDED IN THE RELEVANT TERMS AND CONDITIONS OF SALE
 FOR PRODUCT, AND TO THE MAXIMUM EXTENT ALLOWABLE BY LAW, TOSHIBA (1) ASSUMES NO LIABILITY
 WHATSOEVER, INCLUDING WITHOUT LIMITATION, INDIRECT, CONSEQUENTIAL, SPECIAL, OR INCIDENTAL DAMAGES OR
 LOSS, INCLUDING WITHOUT LIMITATION, LOSS OF PROFITS, LOSS OF OPPORTUNITIES, BUSINESS INTERRUPTION AND
 LOSS OF DATA, AND (2) DISCLAIMS ANY AND ALL EXPRESS OR IMPLIED WARRANTIES AND CONDITIONS RELATED TO
 SALE, USE OF PRODUCT, OR INFORMATION, INCLUDING WARRANTIES OR CONDITIONS OF MERCHANTABILITY, FITNESS
 FOR A PARTICULAR PURPOSE, ACCURACY OF INFORMATION, OR NONINFRINGEMENT.
- GaAs (Gallium Arsenide) is used in Product. GaAs is harmful to humans if consumed or absorbed, whether in the form of dust or vapor. Handle with care and do not break, cut, crush, grind, dissolve chemically or otherwise expose GaAs in Product.
- Do not use or otherwise make available Product or related software or technology for any military purposes, including without limitation, for the design, development, use, stockpiling or manufacturing of nuclear, chemical, or biological weapons or missile technology products (mass destruction weapons). Product and related software and technology may be controlled under the Japanese Foreign Exchange and Foreign Trade Law and the U.S. Export Administration Regulations. Export and re-export of Product or related software or technology are strictly prohibited except in compliance with all applicable export laws and regulations.
- Please contact your TOSHIBA sales representative for details as to environmental matters such as the RoHS compatibility of Product.
 Please use Product in compliance with all applicable laws and regulations that regulate the inclusion or use of controlled substances, including without limitation, the EU RoHS Directive. TOSHIBA assumes no liability for damages or losses occurring as a result of noncompliance with applicable laws and regulations.

5